

Technical Support and E-Warranty Certificate www.vevor.com/support

DOG CRATE USER MANUAL

We continue to be committed to provide you tools with competitive price.

"Save Half", "Half Price" or any other similar expressions used by us only represents an estimate of savings you might benefit from buying certain tools with us compared to the major top brands and does not necessarily mean to cover all categories of tools offered by us. You are kindly reminded to verify carefully when you are placing an order with us if you are actually saving half in comparison with the top major brands.



DOG CRATE

Model: HFWDC02-02 ,HFWDC02-03



NEED HELP? CONTACT US!

Have product questions? Need technical support? Please feel free to contact us:

Technical Support and E-Warranty Certificate www.vevor.com/support

This is the original instruction, please read all manual instructions carefully before operating. VEVOR reserves a clear interpretation of our user manual. The appearance of the product shall be subject to the product you received. Please forgive us that we won't inform you again if there are any technology or software updates on our product.

SAFETY NOTICE

Read this material before using this product. Failure to do so can result in serious injury.

Assembly precautions

- 1. Assemble only according to these instructions. Improper assembly can create hazards.
- 2. In order to ensure your own safety, please make sure to ANSI-approved safety goggles and heavy-duty work gloves when installing this product.
- 3. Keep the assembly area clean and well lit.
- 4. Keep bystanders out of the area during assembly.
- 5. Do not assemble when tired or when under the influence of alcohol, drugs or medication.
- 6. Product capabilities apply to properly and completely assembled products only.
- 7. Assemble on a flat, level, hard and smooth surface capable of safely supporting a fully loaded dog cage.

Use precautions

TO PREVENT SERIOUS INJURY AND DEATH FROM TIPPING:

- 1. DO NOT SIT, STAND OR CLIMB ON THIS ITEM.
- 2. This product is not a toy. Do not allow children to play with or near this item. Please keep small spare parts out of children's reach.
- 3. Use only on a flat, level, hard and smooth surface capable of safely supporting a fully loaded dog cage.
- 4. Use as intended only.
- 5. Inspect before every use; do not use if parts are loose or damaged.

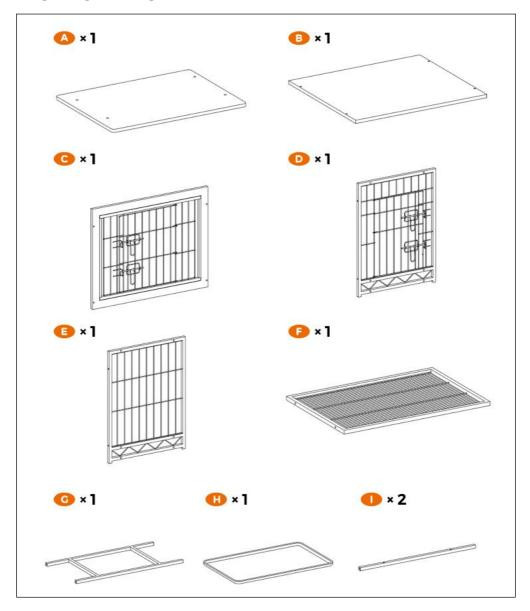
SAVE THESE INSTRUCTIONS

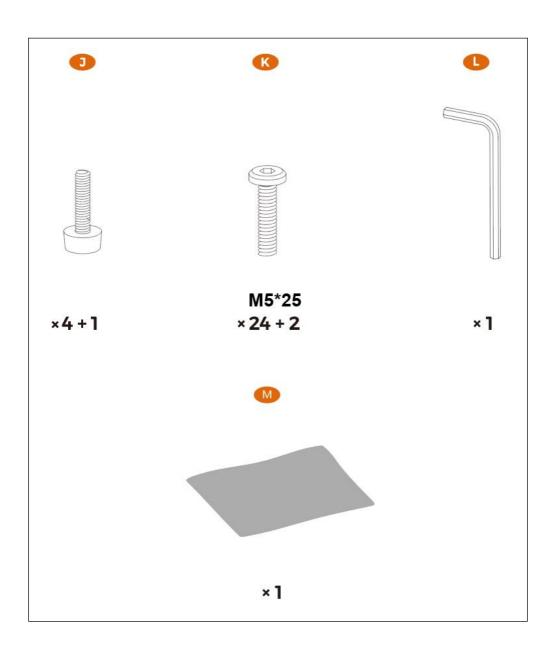
SPECIFICATIONS

Model	HFWDC02-02
Product Size	32.5*21.9*25.2in
Color	Brown

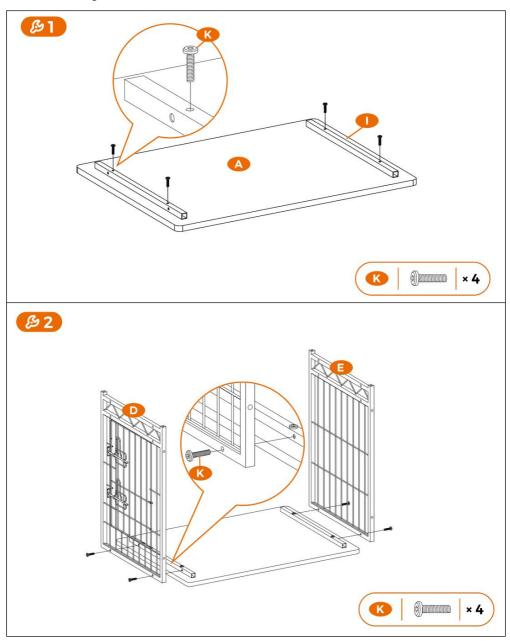
Model	HFWDC02-03
Product Size	38.6*25.6*26.8in
Color	Brown

COMPONENTS





Assembly Instructions









Manufacturer: Shanghaimuxinmuyeyouxiangongsi

Address: Shuangchenglu 803nong11hao1602A-1609shi, baoshanqu, shanghai

200000 CN.

EC REP: E-CrossStu GmbH.

Mainzer Landstr.69, 60329 Frankfurt am Main.

UK REP: YH CONSULTING LIMITED.

C/O YH Consulting Limited Office 147, Centurion House, London Road, Staines-

upon-Thames, Surrey, TW18 4AX Imported to AUS: SIHAO PTY LTD.

1 ROKEVA STREETEASTWOOD NSW 2122 Australia

Imported to USA: Sanven Technology Ltd.

Suite 250, 9166 Anaheim Place, Rancho Cucamonga, CA 91730



Technical Support and E-Warranty Certificate www.vevor.com/support