

Technical Support and E-Warranty Certificate www.vevor.com/support

CAT COLLET CHUCK SET

& SPRING COLLET SET

MODEL: R813/ER3225/CAT4035/CAT408 CAT405/CAT404/CAT40APU13

We continue to be committed to provide you tools with competitive price. "Save Half", "Half Price" or any other similar expressions used by us only represents an estimate of savings you might benefit from buying certain tools with us compared to the major top brands and does not necessarily mean to cover all categories of tools offered by us. You are kindly reminded to verify carefully when you are placing an order with us if you are actually saving half in comparison with the top major brands.



CAT COLLET CHUCK SET & SPRING COLLET SET









R813



CAT405

ER3225

CAT404

CAT4035



CAT40APU13



NEED HELP? CONTACT US!

Have product questions? Need technical support? Please feel free to contact us:

Technical Support and E-Warranty Certificate www.vevor.com/support

This is the original instruction, please read all manual instructions carefully before operating. VEVOR reserves a clear interpretation of our user manual. The appearance of the product shall be subject to the product you received. Please forgive us that we won't inform you again if there are any technology or software updates on our product.

SAFETY NOTICE

WARNING!

1. Before using this product, please read instructions carefully and understand the specifications.

2. Inspect before every use; do not use if damaged.

3. Keep away from children.

4. When using this product, be sure to wear personal protective equipment such as goggles to prevent accidental injury.

5. When using this product, pay attention to keeping the CAT Collet Chuck Set&Spring Collet Set clean to prolong the service life.

6. When using this product, do not put your fingers or other objects into the CAT Collet Chuck Set&Spring Collet Set to avoid injury.

7. Please don't use CAT Collet Chuck Set&Spring Collet Set head instead of a hammer to strike

8. Use the product only after receiving professional metalworking training.

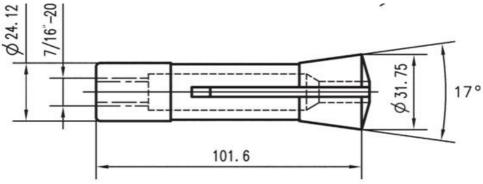
9. Ensure that the workspace remains clean, dry, and well-ventilated during operation.

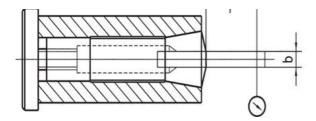
10. Do not use in flammable, explosive, or damp environments.

11. To reduce the risk of injury when using it, Ensure that the CAT Collet Chuck Set&Spring Collet Set is securely installed and stable to prevent movement or tipping during use.

12. Follow safe operating procedures when using the CAT Collet Chuck Set&Spring Collet Set, avoiding excessive force or incorrect techniques.

SAVE THESE INSTRUCTIONS

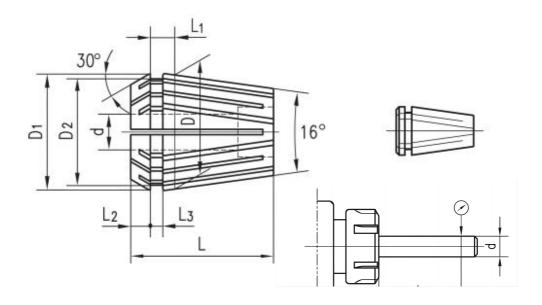




MODEL:R813

Model	QTY		Ν
R8-1/2"	1		
R8-1/4"	1		
R8-1/8"	1		
R8-11/16"	1		
R8-13/16"	1		
R8-3/16"	1		
R8-3/4"	1		
	R8-1/2" R8-1/4" R8-1/8" R8-11/16" R8-13/16" R8-3/16"	R8-1/2" 1 R8-1/4" 1 R8-1/8" 1 R8-11/16" 1 R8-13/16" 1 R8-3/16" 1	R8-1/2" 1 R8-1/4" 1 R8-1/8" 1 R8-11/16" 1 R8-13/16" 1 R8-3/16" 1

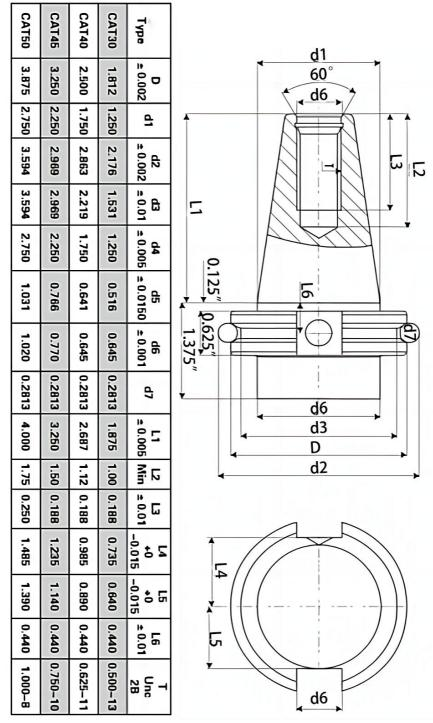
Serial Number	Model	QTY
8	R8-3/8"	1
9	R8-5/16"	1
10	R8-5/8"	1
11	R8-7/16"	1
12	R8-7/8"	1
13	R8-9/16"	1



							mm
Model	D	D1	D2	L	L1	L2	Lз
ER8	8	8.45	6.5	13.5	2.98	1.5	1.2
ER11	11	11.5	9.5	18.0	3.8	2.5	2.0
ER16	16	17	13.8	27.5	6.26	4.0	2.7
LINIO	16	17	13.8	27.5	6.26	4.0	2.7
ER20	20	21	17.4	31.5	6.36	4.8	2.8
LNZO	20	21	17.4	31.5	6.36	4.8	2.8
ER25	25	26	22.0	34.0	6.66	5.0	3.1
Enzo	25	26	22.0	34.0	6.66	5.0	3.1
ER32	32	33	29.2	40.0	7.16	5.5	3.6
LNSZ	32	33	29.2	40.0	7.16	5.5	3.6
ER40	40	41	36.2	46.0	7.66	7.0	4.1
FREQ	50	52	46.0	60.0	12.6	8.5	5.5
ER50	50	52	46.0	60.0	12.6	8.5	5.5

MODEL:ER3225

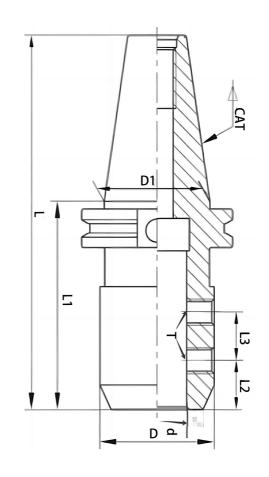
Serial Number	Model	QTY	Serial Number	Model	QTY
1	ER32-1/16	1	14	ER32-25/32"	1
2	ER32-1/2"	1	15	ER32-3/16"	1
3	ER32-1/4"	1	16	ER32-3/32"	1
4	ER32-1/8"	1	17	ER32-3/4"	1
5	ER32-11/16"	1	18	ER32-3/8"	1
6	ER32-11/32"	1	19	ER32-5/16"	1
7	ER32-13/16"	1	20	ER32-5/32"	1
8	ER32-13/32"	1	21	ER32-5/8"	1
9	ER32-15/32"	1	22	ER32-7/16"	1
10	ER32-17/32"	1	23	ER32-7/32"	1
11	ER32-19/32"	1	24	ER32-9/16"	1
12	ER32-21/32"	1	25	ER32-9/32"	1
13	ER32-23/32"	1			

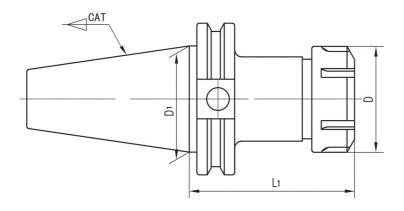


- 5 -

M16		55 55	25.4	25.4	28	169.85	CAT40-SLN1 "-4 "
M16		44.5	19.05		25	144.45	CAT40-SLN3/4 " -3 "
M12	11. HJ	41	15.875		23	144.45	CAT40-SLN5/8 "-3 "
M10	11 15	35	12.7		22	131.75	CAT40-SLN1/2 " -2-1/2 "
M8		32	9.525		19	131.75	CAT40-SLN3/8 " -2-1/2 "
M5		27	6.35		16	131.75	CAT40-SLN1/4 " -2-1/2 "
Τ	D1	D	d	L3	L2	Γ	Model -L1

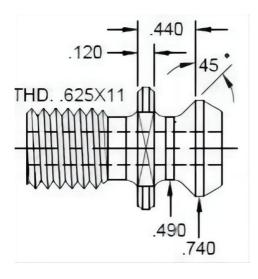
inch/mm





 $\mathsf{inch}/\mathsf{mm}$

· CAT X ER-L1	D	D1
CT40×ER16-2.76"	28	44.45
CAT40×ER16-4.00``	28	44.45
CAT40×ER16-6.00``	28	44.45
CAT40×ER32-2.76"	50	44.45
CAT40 × ER32-4.00``	50	44.45
CAT40×ER32-6.00``	50	44.45



MODEL:CAT4035

Serial Number	Model	QTY	Serial Number	Model	QTY
1	CAT40-SLN-5/8" -3	1	19	ER32-9/16"	1
2	CAT40-SLN-3/8"-2.5	1	20	ER32-5/8"	1
3	CAT40-SLN-3/4"-3	1	21	ER32-11/16"	1
4	CAT40-SLN-1/4"-2.5	1	22	ER32-3/4"	1
5	CAT40-SLN-1/2"-2.5	1	23	ER16-1/32"	1
6	CAT40-SLN-1" -4"	1	24	ER16-1/16"	1
7	CAT40-FMB-1"-2.06"	1	25	ER16-3/32"	1
8	CAT40-ER32-2.76"	3	26	ER16-1/8"	1
9	CAT40-ER16-2.76"	2	27	ER16-3/16"	1
10	CAT40-APU-13	1	28	ER16-7/32"	1
11	ER32-1/8"	1	29	ER16-1/4"	1
12	ER32-3/16"	1	30	ER16-5/16"	1
13	ER32-7/32"	1	31	ER16-11/32"	1
14	ER32-1/4″	1	32	ER16-3/8"	1
15	ER32-5/16″	1	33	CAT40 Pull Pin	10
16	ER32-3/8"	1	34	ER32 Wrench	1
17	ER32-7/16"	1	35	ER16A	1
	EK32-7/10		55	Wrench	
18	ER32-1/2"	1	36	APU13	1
10	EK32-1/2		50	Wrench	

MODEL:CAT408

Serial Number	Model	QTY
1	CAT40-ER16-2.76"	8

MODEL:CAT405

Serial Number	Model	QTY
1	CAT40-ER32-2.76"	5

MODEL:CAT404

Serial Number	Model	QTY
1	CAT40-ER16-4"	4

MODEL:CAT40APU13

Serial Number	Model	QTY
1	CAT40-APU13-4"	1
2	CAT40 Pull Stud	1
3	APU13 Wrench	1

Manufacturer: Shanghaimuxinmuyeyouxiangongsi

Address: Shuangchenglu 803nong11hao1602A-1609shi, baoshanqu, shanghai 200000 CN.

Imported to AUS: SIHAO PTY LTD, 1 ROKEVA STREETEASTWOOD NSW 2122 Australia

Imported to USA: Sanven Technology Ltd., Suite 250, 9166 Anaheim Place, Rancho Cucamonga, CA 91730



E-CrossStu GmbH

Mainzer Landstr.69, 60329 Frankfurt am Main.



YH CONSULTING LIMITED.

C/O YH Consulting Limited Office 147, Centurion House, London Road, Staines-upon-Thames, Surrey, TW18 4AX



Technical Support and E-Warranty Certificate www.vevor.com/support