

Technical Support and E-Warranty Certificate www.vevor.com/support

ULTRASONIC MIST MAKER USER MANUAL

We continue to be committed to provide you tools with competitive price. "Save Half","Half Price" or any other similar expressions used by us only represents an estimate of savings you might benefit from buying certain tools with us compared to the major top brands and does not necessarily mean to cover all categories of tools offered by us. You are kindly reminded to verify carefully when you are placing an order with us if you are actually saving half in comparison with the top major brands.



ULTRASONIC MIST MAKER

LPV-25 /LPV-30 /LPV-35 /LPV-40



NEED HELP? CONTACT US!

Have product questions? Need technical support? Please feel free to contact us:

Technical Support and E-Warranty Certificate www.vevor.com/support

This is the original instruction, please read all manual instructions carefully before operating. VEVOR reserves a clear interpretation of our user manual. The appearance of the product shall be subject to the product you received. Please forgive us that we won't inform you again if there are any technology or software updates on our product.

SAFETY PRECAUTIONS

WARNING:

Read this instructions before using this product. Failure to do so can result in serious injury. the basic precautions should always be followed, including the following:

Read all instructions carefully.

Keep it away from children!

This appliance can be used by children aged from 8 years and above and persons with reduced physical, sensory or mental capabilities or lack of experience and knowledge if they have been given supervision or instruction concerning use of the appliance in a safe way and understand the hazards involved. Children shall not play with the appliance.Cleaning and user maintenance shall not be made by children without supervision.

To avoid electrical shock:

1) DO NOT run the cleaner continuously for more than one hour at a time, as doing so can damage the internal components.

2) Do keep the lid on during use. This will prevent splashes and reduce evaporation of the fluid.

3) Never immerse the machine or power cord in water or other liquid.

4) DO NOT touch the power plug with wet hands, especially when inserting or removing the plug.

5) DO NOT touch the unit if the machine has fallen into water during operation.Remove the power plug from the socket first.

6) DO NOT disassemble the machine, except by professionals.

7) UNPLUG the power source while filling or emptying the vessel.

8) DO NOT spray water or liquid over the device and the control panel.

9) DO NOT operate the cleaner without proper grounding.

10) Upon completion of the cleaning cycle, turn the heater knob off and isolate the machine from the power source.

11) Take care when adding or removing items from the cleaning tank as the fluid is likely to be hot and displaced fluid can damage the internal components .Any displaced fluid must be dried up immediately.


12)In the event of a malfunction/emergency,disconnect the power supply by removing the power plug from the electrical outlet.

13)When heating is required, the water level should not be less than 2/3 full14)If the supply cord is damaged, it must be replaced by a special cord or assembly available from the manufacturer or its service agent.

SAVE THESE INSTRUCTIONS

PRODUCT DESCRIPTION

	LPV-25	LPV-30	LPV-35	LPV-40
Number of atomizer cavity				
Ultrasonic Mist Maker Waterproof rating	IP68			
Power Supply				
Power Supply Waterproof rating	IP67			
Input voltage	120V~ 60Hz	AC220V- 240V 50Hz	120V~ 60Hz	AC220V-240 V 50Hz
Output voltage	DC45V-48V			
Plug type	American plugs	Australian plugs	American plugs	European plugs



PRODUCT USAGE




Automatically fog for 5-65° water temperature



Power off in Low and high temperature




The best installation water level is 2 cm above the inductor, and water should be added after atomization for some time, so as to avoid dry burning and damage to the atomizer.



REMOVABLE ATOMIZER CAVITY

USAGE SCENARIOS



1. The water quality will affect the identification ability of the water shortage protection switch, so it is recommended to use clean tap water.

2. A separate atomizer must be connected to a special power supply, and direct connection to municipal electricity is prohibited.

3. Atomized tablets are consumable and fragile, and the quality of atomized tablets will affect the amount affect the amount of atomization. Please check the clean atomization tablet regularly. If it breaks, stop using it immediately and cut off the power supply. Replace it before you use it.

4. When the atomizer is working properly, please do not put your hand over the atomizer nozzle to prevent injury.

5. When the atomizer is working, it will produce overclocking vibration, and there will be vibration when the hand touches, this phenomenon is not a leakage situation, please do not worry.

6. Please put it into the water before use and then turn on the power supply, and make sure that the atomizer is in a state of water, so as not to damage the atomizer.

7. The power supply can not work outdoors, and attention should be paid not to enter the fog, otherwise the power supply will be broken.

