

Technical Support and E-Warranty Certificate www.vevor.com/support

# EXECUTIVE CHAIR USER MANUAL

MODEL:GF-82722H

We continue to be committed to provide you tools with competitive price.

"Save Half", "Half Price" or any other similar expressions used by us only represents an estimate of savings you might benefit from buying certain tools with us compared to the major top brands and does not necessarily mean to cover all categories of tools offered by us. You are kindly reminded to verify carefully when you are placing an order with us if you are actually Saving Half in comparison with the top major brands.



#### **EXECUTIVE CHAIR**

MODEL: GF-82722H



#### **NEED HELP? CONTACT US!**

Have product questions? Need technical support? Please feel free to contact us:

## Technical Support and E-Warranty Certificate www.vevor.com/support

This is the original instruction, please read all manual instructions carefully before operating. VEVOR reserves a clear interpretation of our user manual. The appearance of the product shall be subject to the product you received. Please forgive us that we won't inform you again if there are any technology or software updates on our product.

#### **SAFETY INSTRUCTIONS**

#### WARNING:

Read this instructions carefully before using this product. Failure to do so can result in serious injury.

#### **Assembly precautions**

- Assemble only should be according to these instructions. Improper assembly can result in hazards.
- 2. Wear ANSI-approved safety goggles and heavy-duty work gloves during assembly.
- 3. Keep the assembly area clean and well-lit.
- 4. Keep bystanders out of the area during assembly.
- 5. Do not assemble when tired or when under the influence of alcohol, drugs or medication.
- 6. The product capabilities apply to properly and completely assembled products only.
- 7. Assemble on a flat, level, hard and smooth surface capable of safely supporting the executive chair.
- 8. For additional information regarding the parts listed in the following pages, please refer to the Assembly Diagram of this manual. Unwrap and separate all parts in a clean work area.

#### Use precautions

- 1. Do not exceed weight capacities.
- 2. Use only on a flat, level, hard and smooth surface capable of safely supporting a fully loaded executive chair.
- 3. Use as intended only.
- 4. Inspect before every use; do not use if parts are loose or damaged.

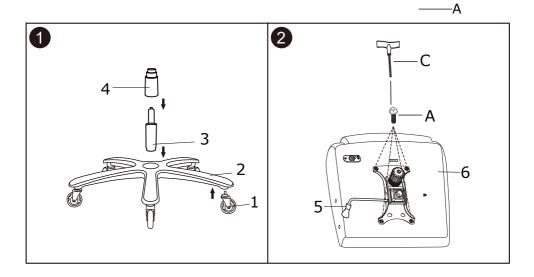
### **SAVE THESE INSTRUCTIONS**

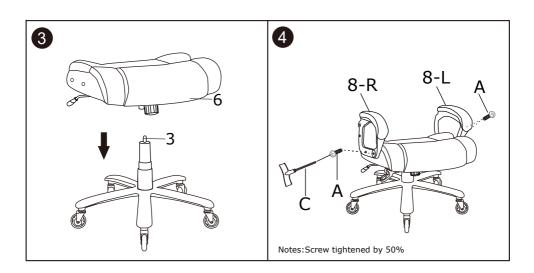
#### **PARTS LIST**

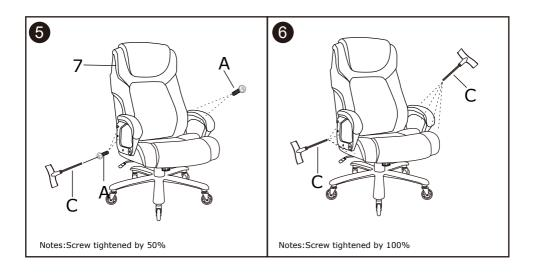
| (1)                      |   | (2)               |            | (3) |                    |  |
|--------------------------|---|-------------------|------------|-----|--------------------|--|
|                          |   |                   |            | 4   |                    |  |
| Caster : 5 pcs           |   | Base : 1          | рс         |     | Gas Lift : 1 pc    |  |
| (4)                      |   | (5)               |            | (6) |                    |  |
|                          |   |                   |            |     |                    |  |
| Gas Lift Cover : 1 pc    |   | Seat Plate : 1 pc |            | Se  | eat Cushion : 1 pc |  |
| (7)                      |   | (8)               |            |     |                    |  |
|                          |   | 8-R 8-L           |            |     |                    |  |
| Back Cushion : 1 pc      |   | Armrest: 1 Pair   |            |     |                    |  |
| Hardware                 |   |                   |            |     |                    |  |
| Α                        |   | В                 | С          |     |                    |  |
| 1/4x1"<br>Screw : 12 pcs | С | ap : 8 pcs        | Wrench : 1 | рс  |                    |  |

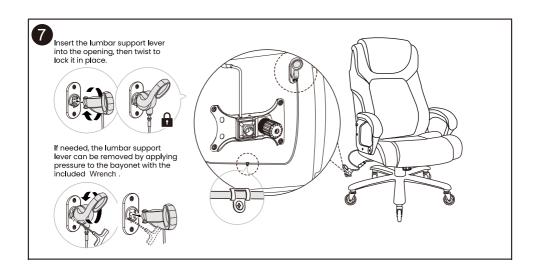
| Spare Parts  |            |  |  |  |
|--------------|------------|--|--|--|
| 1/4x1"       |            |  |  |  |
| Screw : 1 pc | Cap : 1 pc |  |  |  |

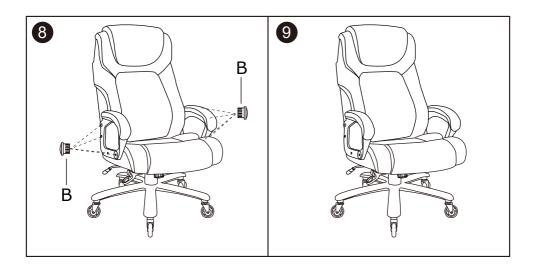
#### **ASSEMBLY STEP**











#### PRODUCT PARAMETER

| Package size (mm) | 815*445*705                                     |
|-------------------|---|
| Size (mm)         | 720W*750D*1145H                                 |
| N.W (kg)          | 26  |
| G.W (kg)          | 29.5  |
| Colour            | Black   |
| Lifting range     | ≤80 mm  |
| Backrest height   | 770 mm  |
| Backrest width    | 600 mm  |
| Cushion width     | 600 mm  |
| Cushion deep      | 560 mm  |
| Castor material   | PU  |
| Main Material     | Iron+Plastic+Bonded leather+High rebound sponge |
| Load-bearing      | ≤400 lbs  |

Manufacturer: Shanghaimuxinmuyeyouxiangongsi

Address: Shuangchenglu 803nong11hao1602A-1609shi, baoshanqu, shanghai

200000 CN.

Imported to AUS: SIHAO PTY LTD. 1 ROKEVA STREETEASTWOOD NSW

2122 Australia

Imported to USA: Sanven Technology Ltd. Suite 250, 9166 Anaheim Place,

Rancho Cucamonga, CA 91730



E-CrossStu GmbH Mainzer Landstr.69, 60329 Frankfurt am Main.



YH CONSULTING LIMITED. C/O YH Consulting Limited Office 147, Centurion House, London Road, Staines-upon-Thames, Surrey, TW18 4AX



**Technical Support and E-Warranty Certificate** www.vevor.com/support